



The efficient solution for standard doors



- Can be universally used on all common door types
- Particularly quick and easy to install does not require a mounting backplate
- The door closer TS Compakt is C-UL-US listed

•



Benefits for different target groups

■ For the trade

- Ideal solution for standard doors
- Just one model for all sizes to simplify stocking

■ For the user

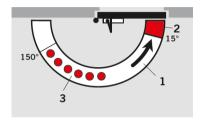
- Two valves for optimum closing speed adjustment

■ For the installer

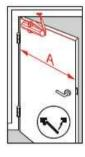
- Non-handed unit
- Quick and easy to install
- Fixes perfectly to all door types without the need for a mounting backplate
- One model for all mounting positions
- Slender body

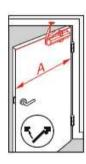


Functions Overview



- 1 Adjustable closing speed in the range 180° 15°
- 2 Adjustable latching action in the range $15^{\circ}-0^{\circ}$
- 3 Hold-open range with hold-open arm model (optional extra)

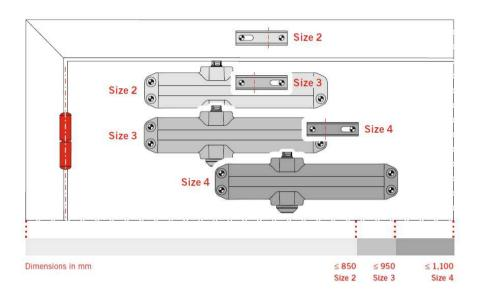




Non-handed for all mounting position



One door closer and one design for three different door sizes



Rack and pinion door closer with selectable closing force, size 2, 3 and 4 and adjustable closing speed in two independent ranges.

■ Closing force settings

- The TS Compact size setting is selected for the door width by moving the closer body and/or turning the arm power shoe
- Door width Size setting
 - ≤ 850 mm Size 2
 - ≤ 950 mm Size 3
 - ≤ 1,100 mm Size 4

■ Product Data

- Weight in kg 1.3
- Length 205.5 mm
- Overall depth 46.5 mm
- Height 40 mm



Recommendations



■ If the use of a door closer with mounting plate is required, we recommend the DORMA TS 73 V, TS 72, TS 71



■ For high and heavy doors, external doors and for doors required to close against high wind pressure, we recommend the DORMA TS 83